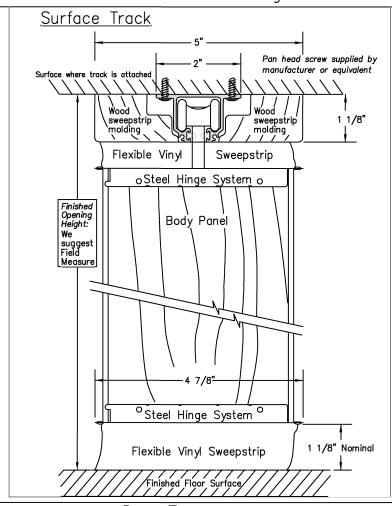
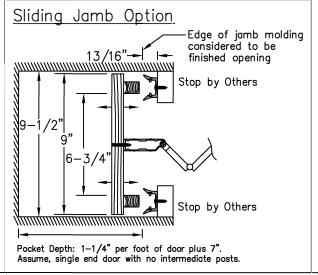
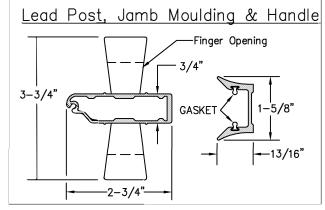
# Series 2100

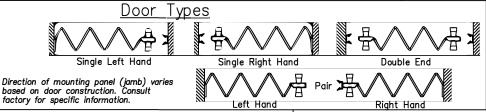
## Page 1 of 2

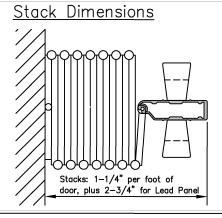
## SHOP DRAWINGS

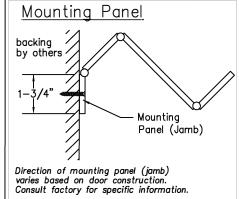


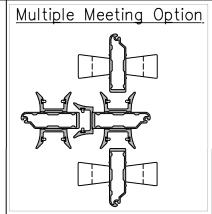








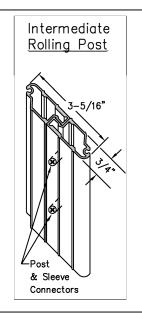


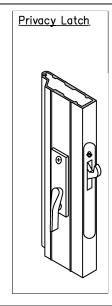


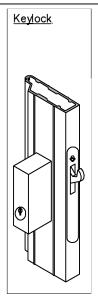
## Series 2100

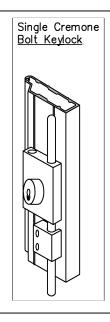
## Page 2 of 2

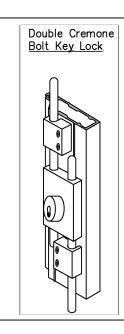
# SHOP DRAWINGS











#### INFORMATION

Width Height

Panels
Panel Connector
Sweep Strip
Hinge System

Wheels Track

Lead, Intermediate and Jamb

Latch Header Door Weight Custom made to any width

Vinyl lam custom made to 10' −1"

Hardwood veneer custom made to 10' -1" Natural hardwood or vinyl-lam on MDF core Extruded Vinyl: White, Brown or Sand

Extruded Vinyl: White or Brown Steel: Dark Bronze or Clear

Ball bearing nylon wheels on steel axles

Aluminum (straight only): Dark bronze or Clear

Aluminum: White, Brown or Sand Coordinated with panel connector Deadlatch with thumb turn two sides Construction Detail by Others

Height Average Weight
6'-8" 10lbs. Per lineal foot
8'-1" 12lbs. Per lineal foot
10'-1" 15lbs. Per lineal foot

### Catch/Lock Options

Magnet with strike plate

Privacy Latch Deadlatch with thumb turn one side
Springlatch Springlatch with thumb turn two sides

Keylock 1 Side Deadlatch with thumb turn one side, keylock one side

Keylock 2 Side Deadlatch with keylock two sides
Single Cremone Single cremone bolt with keylock
Double Cremone Double cremone bolt with keylock

Footbolts Locking or non locking

Other Keyed Options Keyed alike, custom keyed, construction core Contact manufacture for more details

Job Narne:

Job Location: \_\_\_\_\_\_

Architects Acceptance

See Woodfold Accordion Door brochure for additional details

Qty.	Single/Pair	Single End/Double End	Left or Right Stack	Width X Height	Finish/Color	Comments

THESE SPECIFICATIONS ARE SUBJECT TO CHANGE WITHOUT NOTICE

Woodfold—Marco Mfg. Inc. 1811 18 Ave Forest Grove, OR. 97116 http://www.woodfold.com Phone: 503-357-7181 Fax: 503-357-7185 2100 SD 1/23